

# SAN MARIANO COMMUNITY HOSPITAL 2023 ANNUAL ACCOMPLISHMENT REPORT



JESUS C. SALVADOR Chief of Hospital

#### **Historical Background**

The **SAN MARIANO COMMUNITY HOSPITAL** formerly known as San Mariano Medicare & Community Hospital was established in 1970's situated at Zone 01, San Mariano, Isabela. It was then a primary health facility owned and managed by the national government. But eventually, it was devolved and turned over to the Provincial Government of Isabela in 1990's. Due to the continuous influx of patients and the desire to provide them quality health services, a new hospital building was proposed through the initiative of the local officials of the province with the help of the Department of Health through its HFEP Program. The newly constructed building is now located at Sta. Filomena, San Mariano, Isabela adjacent to the Municipal Health Office with a lot area of 5,000 square meters and 1,296 square meters floor area. It was inaugurated on August 28, 2013 and became fully operational on September 28, 2013.

#### Mandate of the Facility

To facilitate the delivery of quality Health services to the constituents of Isabela especially to the less fortunate ones.

#### **Vision and Mission**

**VISION**: A 25-Bed, Level I Center of Quality, that offers an accessible, affordable and quality health services to the people of San Mariano and nearby towns.

MISSION: To promptly provide Medical, Pediatric, Surgical, Obstetrical/Gynecological,
Diagnostic, Radiological and Pharmacological service in a center of safety and quality
that is affordable, if not free, through national and local health financing programs.

#### **Primary and Secondary Catchment Areas**

**PRIMARY:** The bulk of its patients are from San Mariano since it is the only hospital in town. San Mariano consists of 36 barangays with a total projected population of 60,509. It also caters nearby towns such as Benito Soliven and some Barangays of Naguilian Isabela.

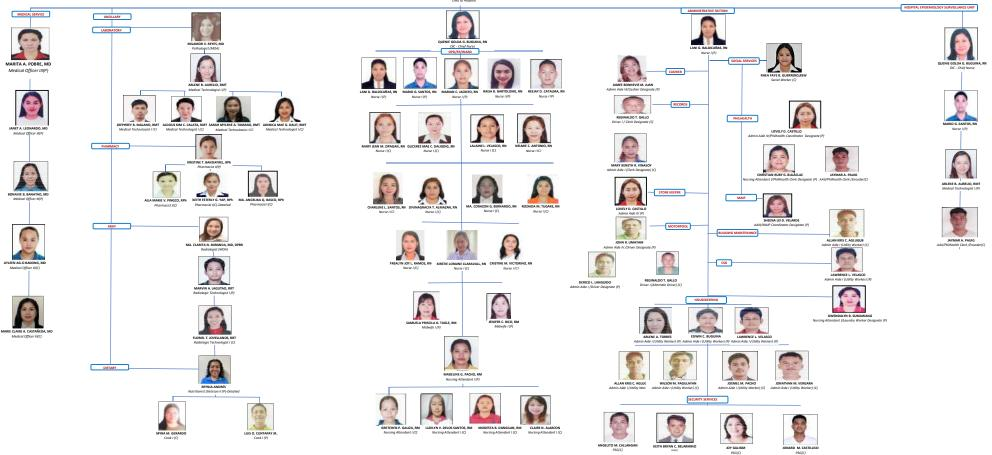
SECONDARY: SMCH also caters some barangays of Gamu and Reina Mercedes, Isabe











# **STAFFING PATTERN (Total Staff Complement)**

POSITION	PERMANENT	CONTRACTUAL	TOTAL
CHIEF OF HOSPITAL	1	0	1
MEDICAL OFFICER	3	2	5
CHIEF NURSE	1-(OIC)	0	1
ADMINISTRATIVE OFFICER	1-(OIC)	0	1
PHARMACIST	1	3 (1-DETAILED)	4
MEDICAL TECHNOLOGIST	1	4	5
NURSE	4	16	20
MIDWIFE	2	0	2
N. ATTENDANT	3	3	6
RADIOLOGIC TECHNOLOGIST	1	1	2
CASHIER	1(DESIGNATE)	0	1
ADMIN AIDE IV (PHILHEALTH	1	0	1
COORDINATOR)			
ADMIN AIDE III (MAIP/HAPI	1	0	1
COORDINATOR)			
DRIVER	2 (DESIGNATE)	1	3
COOK	1	1	2
ADMIN AIDE II (PHILHEALTH	0	1	1
CLERK)			
ADMIN AIDE I (SUPPLY OFFICER	1	0	1
DESIGNATE)			
ADMIN AIDE I (RECORDS CLERK)	0	1	1
ADMIN AIDE I (UTILITY WORKER)	2	5	7
SECURITY GUARD	0	4(DETAILED)	4
TOTAL	27	42	69

#### **I. GENERAL INFORMATION:**

# A. Classification

#### 1. Service Capability

- General Level I Hospital
- Trauma Capability Trauma Receiving

#### 2. Nature of Ownership

 Government- Local -owned and managed by the Provincial Government of Isabela

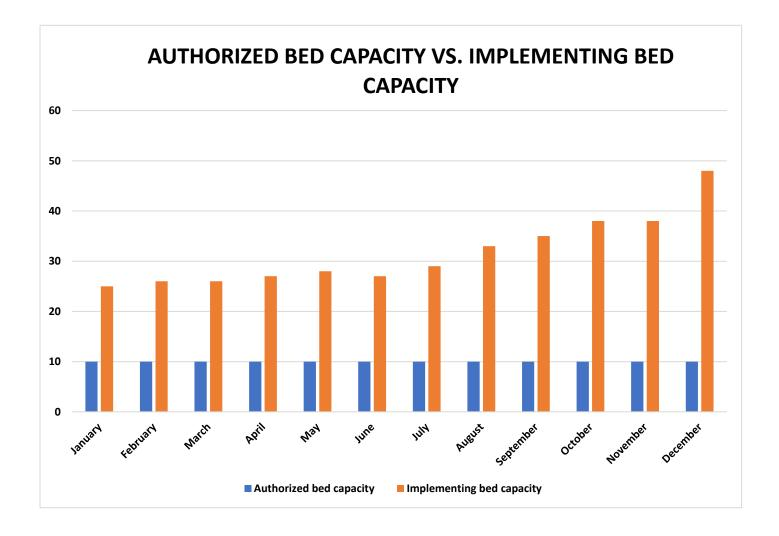
#### **B.** Quality Management

#### **PhilHealth Accreditation**

• Basic Participation – Validity Period (Jan. 01,2022 – Dec. 31, 2022)

#### C. Bed Capacity, Bed Occupancy Rate

The San Mariano Community Hospital has an authorized bed capacity of 10. But our actual implementing bed is at 31, thereby increasing our Bed Occupancy Rate at 317%.



#### Services Provided

- Emergency and Out Patient Services
- Adult Medicine
- Pediatric Medicine
- Non- Complicated Gynecology
- Minor Surgery
- In-patient (w/ Consulting Specialists in Medicine, Pediatrics, OB-Gyne, Surgery)
- Diagnostic Laboratory (Level II) w/ BSF (w/Consulting Pathologist)
- Radiology (w/Consulting Radiologist)
- Pharmacy
- Dietary
- Major Surgery (Elective)

#### **II. HOSPITAL OPERATIONS**

A. SUMMARY OF PATIENTS IN THE HOSPITAL

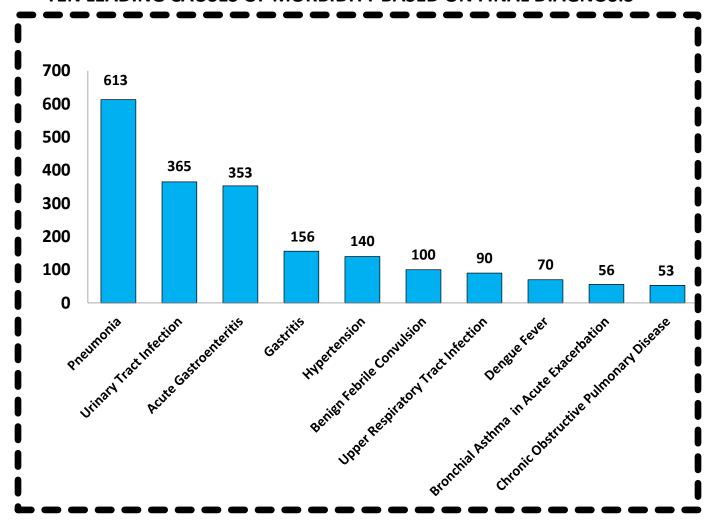
|--|

Total number of inpatients (admissions, including newborns)	3,726
Total Newborn (In facility deliveries)	549
Total Discharges (Alive)	3,716
Total patients admitted and discharged on the same day	5
Total number of inpatient bed days (service days)	11,404
Total number of inpatients transferred <b>TO THIS FACILITY</b> from another facility for inpatient care	260
Total number of inpatients transferred <b>FROM THIS FACILITY</b> to another facility for inpatient care	602
Total number of patients remaining in the hospital as of midnight last day of previous year	22

#### **B. DISCHARGES**

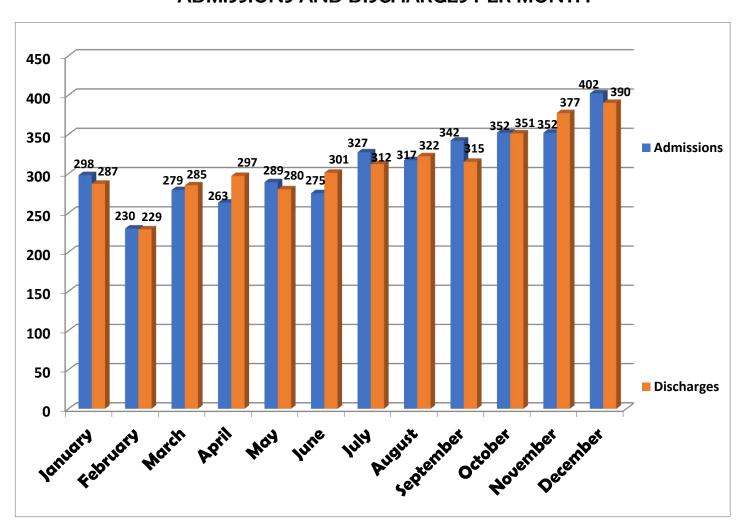
- 1. Average Length of Stay (ALOS) of Admitted Patients: 3 days
- 2. Ten Leading Causes of Morbidity Based on Final Diagnosis

#### TEN LEADING CAUSES OF MORBIDITY BASED ON FINAL DIAGNOSIS



As shown in the graph above, respiratory diseases like Pneumonia, Upper Respiratory Tract Infection, Bronchial Asthma in Acute Exacerbation and Chronic Obstructive Pulmonary diseases are all included in the most common causes of admissions, Pneumonia as the number one, with a total of 613 patients.

# **ADMISSIONS AND DISCHARGES PER MONTH**



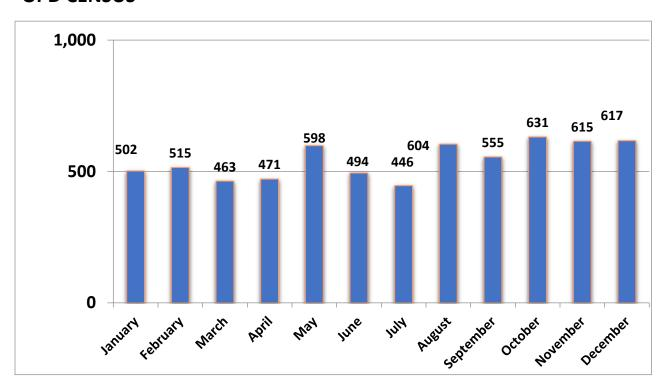
#### 3. TOTAL NUMBER OF DELIVERIES

Deliveries	Number
Number of in-facility deliveries	568
Total number of live-birth vaginal deliveries(normal)	562
Total number of live-birth C-section deliveries (Caesarians)	0
Total number of other deliveries	0

# 4. OUTPATIENT VISITS, INCLUDING EMERGENCY CARE, TESTING AND OTHER SERVICES

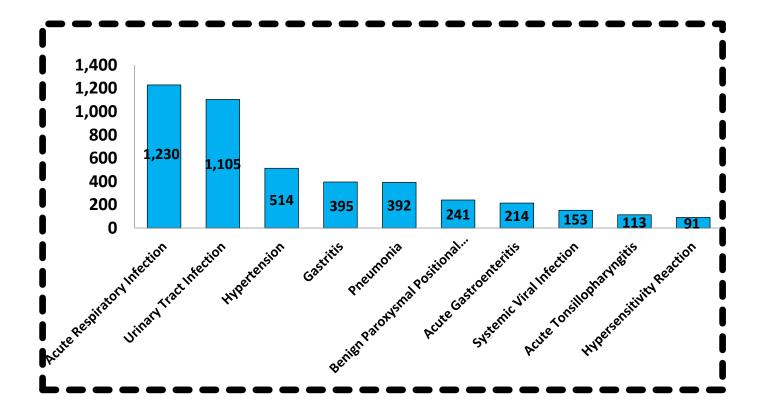
• Outpatient Visits

# **OPD CENSUS**



From the graph above, we can deduce that the highest number of patients seen, examined, and treated at the Out Patient Department was during October to December averaging 600 patients.

# **TEN LEADING CAUSES OF CONSULTATION**



The graph above shows that the most common cause of consultation seen and managed by SMCH is respiratory diseases specifically, Acute Respiratory Infections.

#### EMERGENCY VISITS

Emergency visits	Number
Total number of emergency department visits	4,365
Total number of emergency department visits, adult	2,730
Total number of emergency department visits, pediatric	1,626
Total number of patients transported <b>FROM THIS FACILITY'S EMERGENCY DEPARTMENT</b> to another facility for inpatient care	

- > Admission to Consultation Ratio- 1:3
- > Comparison of number of patients served:

A. ER	4,365
B. OPD	6,511
C. ADMISSION	3,726

### • TESTING

TOTAL NO. OF MEDICAL IMAGING TESTS (ALL TYPES ICLUDING X-	NUMBER
RAYS, ULTRASOUND, CT SCANS, ETC.)	

Ultrasound	0
CT- Scan	0
X-Ray	2,349
TOTAL NO. OF LABORATOTY AND DIAGNOSTIC TEST	
Urinalysis	5,563
Fecalysis	426
Hematology	8,275
Clinical Chemistry	1,472
Immunology/Serology/HIV	1,185
Microbiology (Smears/Culture & Sensitivity)	0
BLOOD SERVICE FACILITIES	
Number of Blood units Transfused	0

# **NEWBORN SCREENING UTILIZATION**

INDICATOR	Total
No. of deliveries	562
No. of Newborn Screened	483
NBS Coverage Rate	85.9%

# **Total Number of RTPCR test done-0**

# **Total Number of COVID 19 Rapid Antigen test done -370**

Types of deaths	Number
Total deaths	98
Total number of inpatient deaths	30
■ Total deaths < 48 hours	14
■ Total deaths ≥ 48 hours	16
Total number of emergency room deaths	25

Total number of cases declared 'dead on arrival'

Total number of stillbirths

6

Total number of neonatal deaths

O

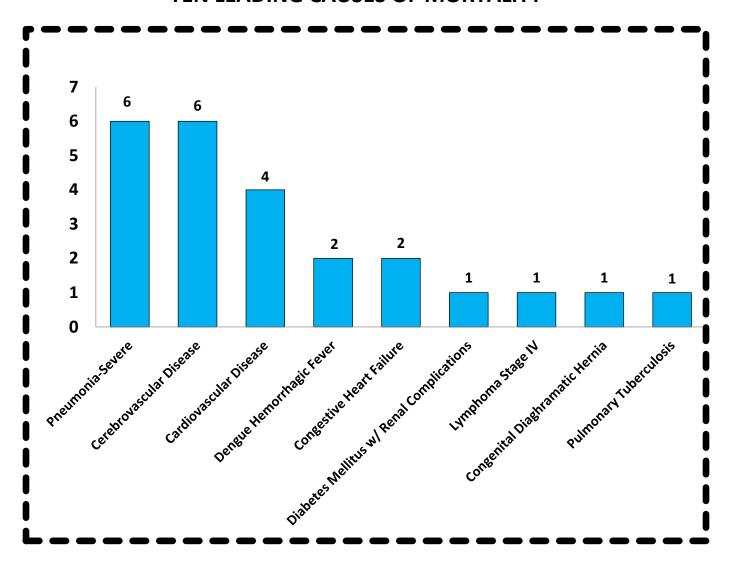
Total number of maternal deaths

0

#### **DEATHS**

C.

# **TEN LEADING CAUSES OF MORTALITY**



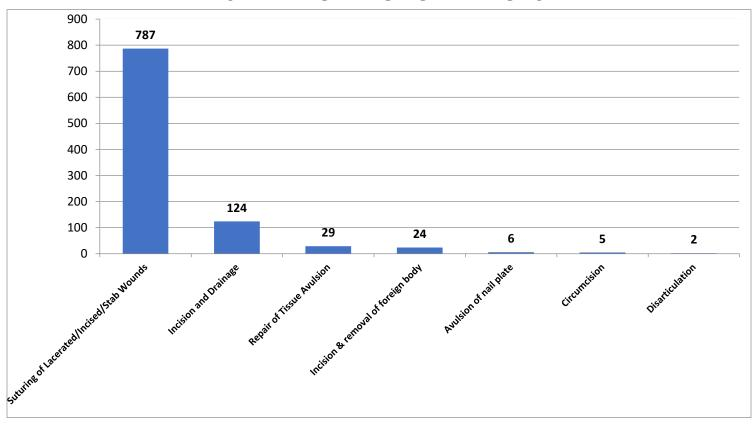
#### **D.SURGICAL OPERATIONS**

# • MAJOR OPERATIONS

1	10 Leading Major Operations (excluding Caesarian Sections)	Number
1. C	holecystectomy	1

#### MINOR OPERATIONS

# **10 LEADING MINOR OPERATIONS**



The graph above shows that the Suturing of Lacerated Wounds is the most common minor case attended, given necessary and prompt care at the Emergency Room.

# **HOSPITAL REVENUES**

REVENUES	Amount in Pesos
Total amount of money received from other sources (MAIP)	818, 612.00
Total amount of money received from local government unit (HAPI)	126,000.00
Total amount of money received from PhilHealth	9,389,670.34
Total amount of money received from direct patient/out of pocket charges/fees	5,088,605
GRAND TOTAL	15,422,887.34

As shown in the Table above, the total income generated of San Mariano Community Hospital is **15,422,887.34** 

#### **PHILHEALTH UTILIZATION**

#### PHILHEALTH MEMBERSHIP CATEGORY

PhilHealth MEMBERSHIP CATEGORY	TOTAL NO OF PATIENTS
SPONSORED (Indigent)	1,701
INDIVIDUALLY PAYING	134
LIFETIME	278
GOVERNMENT	142
PRIVATE	111
OFW	2

TOTAL 2,368

# **III. HOSPITAL ACTIVITIES:**

#### I. CLEAN UP DRIVE:

SMCH staff spearheaded by Dr. Jesus C. Salvador, Chief of Hospital, conducted a general cleaning inside and outside the hospital last April 2023.

This activity aims to maintain cleanliness of the hospital premises, to minimize the spread of diseases especially the communicable diseases.

The said activity lasted for 4 hours, from 7:00 until 11:00 in the morning.











# **II.BLOOD LETTING ACTIVITY:**

SMCH staff, Joefrey Molano, joins the Rural Health Unit, San Mariano and CVMC in their Blood Letting Activity last, July 8, 2023 at Zone 3, San Mariano, Isabela sponsored by Board Member, Ed. Christian Go.

It is through this activity, that we can save lives by giving blood to those who are in need.







# **III. NEWBORN SCREENING ORIENTATION TO STAFF:**

Health Education is a very important factor in implementing a program, specifically in Newborn Screening.

Last November 15, 2023, Isabela NBS Coordinator, Ms. Karen Guillermo, oriented SMCH staff, especially the Medical Technologists who are in charge in NBS.

It aims to orient the staff the importance of NBS and the proper way of collecting samples to avoid unsatisfactory results.



.

# **IV. PGI CHRISTMAS PARTY:**

SMCH staff headed by Dr. Jesus C. Salvador, Chief of Hospital participated in the Dance presentation during the PGI Christmas Party last December 22, 2023.



