

Republic of the Philippines Province of Isabela SAN MARIANO COMMUNITY HOSPITAL Sta. Filomena San Mariano, Isabela



2022 ANNUAL ACCOMPLISHMENT REPORT

Brief Background:

The **SAN MARIANO COMMUNITY HOSPITAL** formerly known as San Mariano Medicare & Community Hospital was established in 1970's situated at Zone 01, San Mariano, Isabela. It was then a primary health facility owned and managed by the national government. But eventually, it was devolved and turned over to the Provincial Government of Isabela in 1990's. Due to the continuous influx of patients and the desire to provide them quality health services, a new hospital building was proposed through the initiative of the local officials of the province with the help of the Department of Health through its HFEP Program. The newly constructed building is now located at Sta. Filomena, San Mariano, Isabela adjacent to the Municipal Health Office with a lot area of 5,000 square meters and 1,296 square meters floor area. It was inaugurated on August 28, 2013 and became fully operational on September 28, 2013.

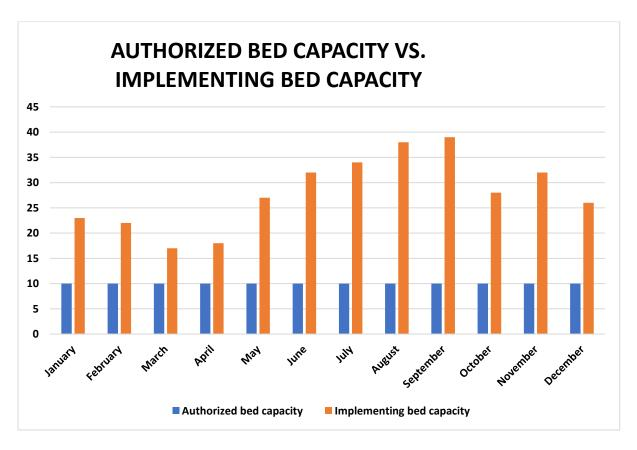
Mandate of the Facility

To facilitate the delivery of quality Health services to the constituents of Isabela especially to the less fortunate ones.

Vision and Mission

VISION: A 25-Bed, Level I Center of Quality, that offers an accessible, affordable and quality health services to the people of San Mariano and nearby towns.

MISSION: To promptly provide Medical, Pediatric, Surgical, Obstetrical/Gynecological, Diagnostic, Radiological and Pharmacological service in a center of safety and quality that is affordable, if not free, through national and local health financing programs.



Bed Capacity, Level, Bed Occupancy Rate

SMCH has an authorized 10 bed capacity but with actual implementing bed of 28, thus, an increase of BOR at 280.25%.

This facility was accorded a Level 1 License to Operate and Level 2 Laboratory by the DOH Licensing Division. A Certificate of Accreditation as Level 1 hospital was also granted by the Philippine Health Insurance Corporation.

HOSPITAL OPERATIONS

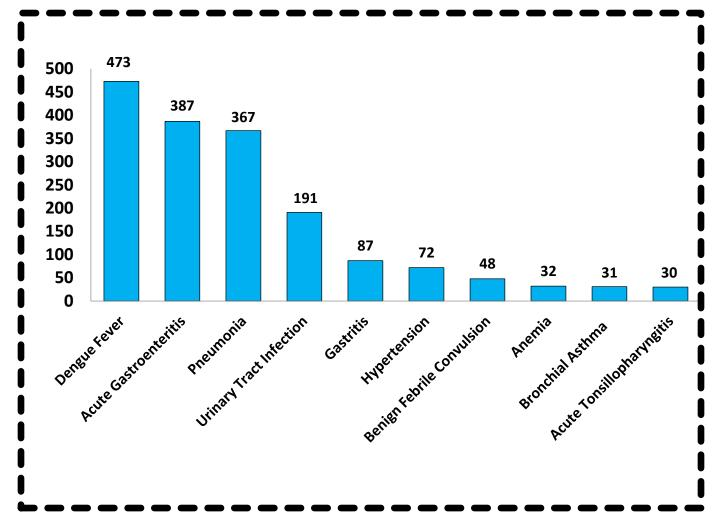
A. SUMMARY OF PATIENTS IN THE HOSPITAL

| Inpatient Care | Number |
|---|--------|
| Total number of inpatients (admissions, including newborns) | 3,330 |
| Total Newborn (In facility deliveries) | 605 |
| Total Discharges (Alive) | 3,295 |
| Total patients admitted and discharged on the same day | 11 |
| Total number of inpatient bed days (service days) | 10,229 |
| Total number of inpatients transferred TO THIS FACILITY from another facility for inpatient care | 337 |
| Total number of inpatients transferred FROM THIS FACILITY to another facility for inpatient care | 110 |
| Total number of patients remaining in the hospital as of midnight last day of previous year | 6 |

B. DISCHARGES

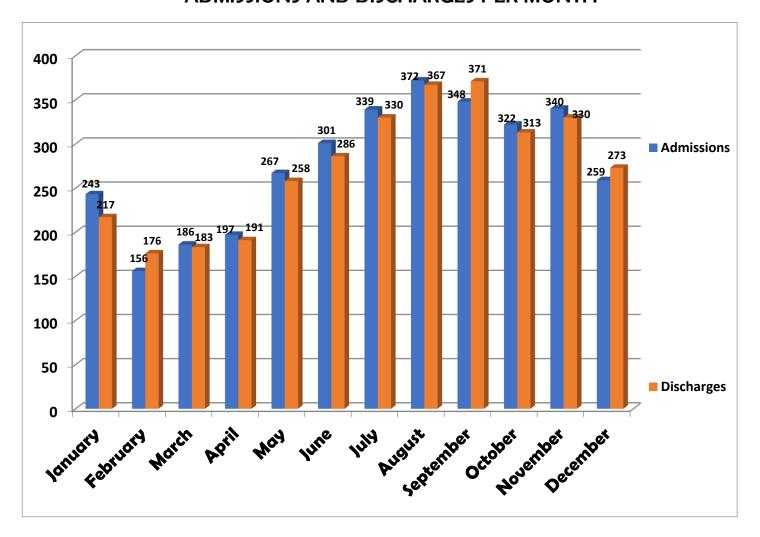
1. Average Length of Stay (ALOS) of Admitted Patients: 3 days

TEN LEADING CAUSES OF MORBIDITY BASED ON FINAL DIAGNOSIS



From the graph above, we can deduce that Arthropod-borne diseases particularly Dengue Fever is the most common cause of admissions with a total of 473, which we believed that the rainy weather greatly contributed to its high incidence.

ADMISSIONS AND DISCHARGES PER MONTH



3. TOTAL NUMBER OF DELIVERIES

| Deliveries | Number |
|--|--------|
| Number of in-facility deliveries | 614 |
| Total number of live-birth vaginal deliveries(normal) | 605 |
| Total number of live-birth C-section deliveries (Caesarians) | 0 |
| Total number of other deliveries | 0 |

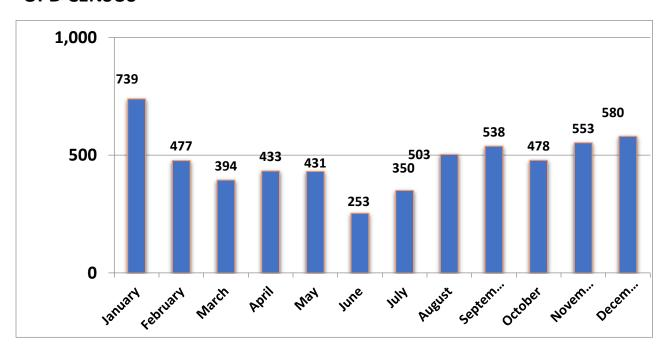
4. OUTPATIENT VISITS, INCLUDING EMERGENCY CARE, TESTING AND OTHER SERVICES

• Outpatient Visits

| Outpatient visits | Number |
|--|--------|
| Number of outpatient visits, new patient | 2,956 |
| Number of outpatient visits, re-visit | 2,773 |
| Number of outpatient visits, adult | 3,443 |

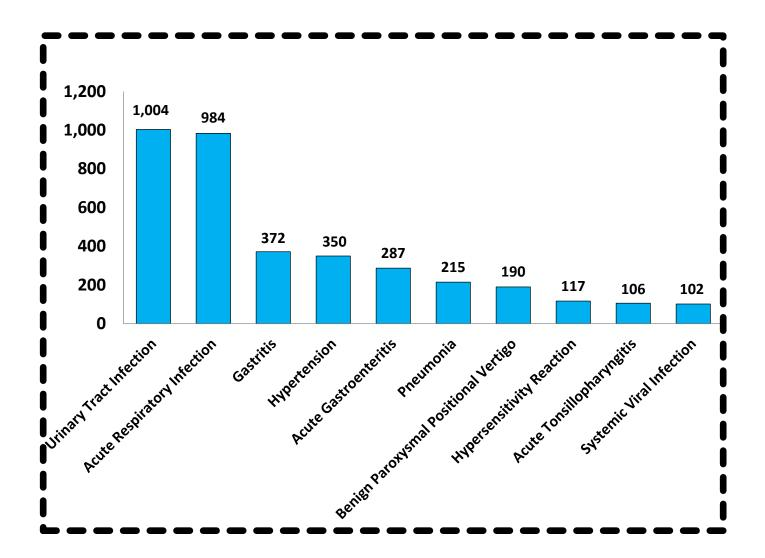
| Number of outpatient visits, pediatric | 2,286 |
|--|-------|
| Number of adult general medicine outpatient visits | 2,726 |
| Number of specialty (non-surgical) outpatient visits | 227 |
| Number of surgical outpatient visits | 84 |
| Number of antenatal care visits | 604 |
| Number of postnatal care visits | 27 |

OPD CENSUS



A total of 5,729 were seen, examined, and treated at the Out Patient Department which shows improved health seeking behavior of patients.

TEN LEADING CAUSES OF CONSULTATION



The graph above implies that diseases from the urinary system particularly UTI is the most common cause of consultations followed by respiratory diseases, seen and treated in this facility.

• EMERGENCY VISITS

| Emergency visits | Number |
|--|--------|
| Total number of emergency department visits | 4,187 |
| Total number of emergency department visits, adult | 2,848 |
| Total number of emergency department visits, pediatric | 1,339 |
| Total number of patients transported FROM THIS FACILITY'S EMERGENCY DEPARTMENT to another facility for inpatient care | 300 |

> Admission to Consultation Ratio- 1:3

> Comparison of number of patients served:

| A. ER | 4,187 |
|--------------|-------|
| B. OPD | 5,729 |
| C. ADMISSION | 3,330 |

• TESTING

| TOTAL NO. OF MEDICAL IMAGING TESTS (ALL TYPES ICLUDING X- | NUMBER |
|---|--------|
| RAYS, ULTRASOUND, CT SCANS, ETC.) | |
| Ultrasound | 0 |
| CT- Scan | 0 |
| X-Ray | 1,784 |
| TOTAL NO. OF LABORATOTY AND DIAGNOSTIC TEST | |
| Urinalysis | 3,984 |
| Fecalysis | 224 |
| Hematology | 8,327 |
| Clinical Chemistry | 1,415 |
| Immunology/Serology/HIV | 1,084 |
| Microbiology (Smears/Culture & Sensitivity) | 0 |
| BLOOD SERVICE FACILITIES | |
| Number of Blood units Transfused | 0 |

NEWBORN SCREENING UTILIZATION

| Total No. of Newborn Screened | 535 |
|-------------------------------|-----|
| A. Inborn | 533 |
| B. Out born | 2 |
| NBS Coverage Rate | 88% |

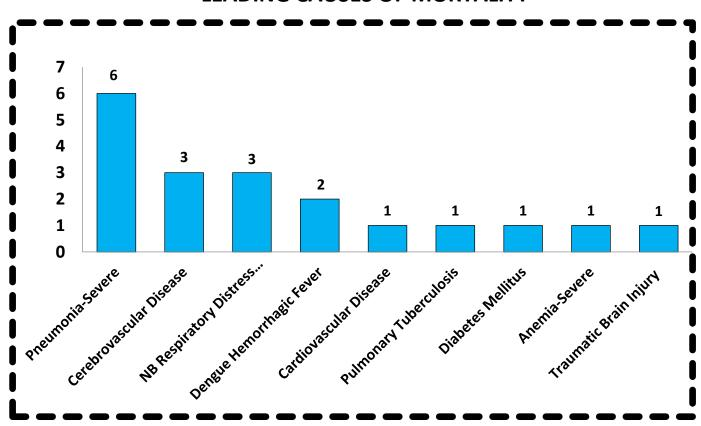
Total Number of RTPCR test done-49

Total Number of COVID 19 Rapid Antigen test done -492

C. DEATHS

| Types of deaths | Number |
|--|--------|
| Total deaths | 69 |
| Total number of inpatient deaths | 20 |
| ■ Total deaths < 48 hours | 13 |
| ■ Total deaths ≥ 48 hours | 7 |
| Total number of emergency room deaths | 12 |
| Total number of cases declared 'dead on arrival' | 27 |
| Total number of stillbirths | 9 |
| Total number of neonatal deaths | 0 |
| Total number of maternal deaths | 1 |

LEADING CAUSES OF MORTALITY

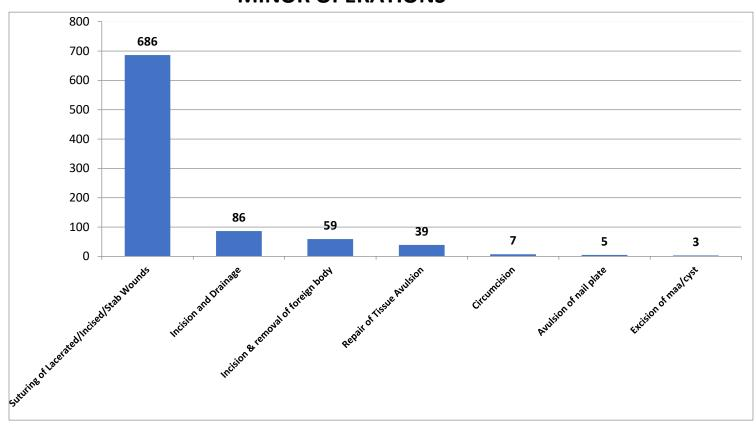


D.SURGICAL OPERATIONS

• MAJOR OPERATIONS

| 10 Leading Major Ope | rations (excluding Caesarian Sections) | Number |
|----------------------|--|--------|
| 1. None | | |

MINOR OPERATIONS



A total of 885 Minor surgery cases has been attended, given necessary and prompt care at the Emergency Room.

STAFFING PATTERN (Total Staff Complement)

| POSITION | PERMANENT | CONTRACTUAL | TOTAL |
|----------------------------------|---------------|---------------|-------|
| CHIEF OF HOSPITAL | 1 | 0 | 1 |
| MEDICAL OFFICER | 4 | 1 | 5 |
| CHIEF NURSE | 1 | 0 | 1 |
| ADMINISTRATIVE OFFICER | 1-(OIC) | 0 | 1 |
| PHARMACIST | 1 | 3(1-DETAILED) | 4 |
| MEDICAL TECHNOLOGIST | 1 | 2 | 3 |
| NURSE | 5 | 4 | 10 |
| MIDWIFE | 3 | 0 | 3 |
| N. ATTENDANT | 3 | 3 | 6 |
| RADIOLOGIC TECHNOLOGIST | 1 | 1 | 2 |
| CASHIER | 1(DESIGNATE) | 0 | 1 |
| ADMIN AIDE IV (PHILHEALTH | 1 | 0 | 1 |
| COORDINATOR) | | | |
| ADMIN AIDE III (MAIP/HAPI | 1 | 0 | 1 |
| COORDINATOR) | | | |
| DRIVER | 2 (DESIGNATE) | 1 | 3 |
| СООК | 1 | 1 | 2 |
| ADMIN AIDE II (PHILHEALTH CLERK) | 0 | 1 | 1 |
| | | | |
| ADMIN AIDE I (SUPPLY OFFICER | 1 | 0 | 1 |
| DESIGNATE) | | | |
| ADMIN AIDE I (RECORDS CLERK) | 0 | 1 | 1 |
| ADMIN AIDE I (UTILITY WORKER) | 2 | 5 | 7 |
| SECURITY GUARD | 0 | 3(DETAILED) | 3 |

HOSPITAL REVENUES

| REVENUES | Amount |
|--|---------------|
| Total amount of money received from Department of Health (MAIP) | 1,466,609.00 |
| Total amount of money received from local government unit (HAPI) | 213,300.00 |
| Total amount of money received from PhilHealth | 4,865,795.64 |
| Total amount of money received from direct patient/out of pocket | 4,122,980.00 |
| charges/fees | |
| GRAND TOTAL | 10,668,684.64 |

PHILHEALTH UTILIZATION

PHILHEALTH MEMBERSHIP CATEGORY

| Philhealth MEMBERSHIP CATEGORY | TOTAL NO OF PATIENTS |
|--------------------------------|----------------------|
| SPONSORED MEMBERS | 1,341 |
| IP Members | 228 |
| FORMAL SECTOR MEMBERS | 167 |
| NON-PAYING MEMBERS | 139 |
| TOTAL | |

The table above shows that patients who are admitted in this facility and have availed Philhealth benefits are those under Sponsored Category, who are the indigent recipients, entitled to enjoy the so called <u>"No Balance Billing"</u> scheme wherein all their expenses will be shouldered by the Philhealth, thereby decreasing the out-of-pocket expenses by the patients.

HOSPITAL ACTIVITES

I. ANTI DENGUE CAMPAIGN:

"TODAS DENGUE, TODO NA 'TO IKASIYAM NA KAGAT" CLEAN-UP ACTIVITY

Dengue cases in the Philippines is tremendously increasing with a total reported cases of around 34,000 from January to June 2022 according to WHO.Given this scenario, an Executive Order No. 07-2022 Series of 2022 was issued by our beloved Governor, Hon. Rodolfo T. Albano, III, enjoining all government and non- government offices in the province for the conduct of "TODAS DENGUE, TODO NA 'TO IKASIYAM NA KAGAT" clean-up activity on June 25,2022. It is a massive clean-up activity to eliminate mosquito breeding sites and stop the spread of Dengue fever and other mosquito-borne diseases.

As early as 7:00 in the morning of June 25,2022, SMCH employees spearheaded by Dr. Jesus C. Salvador, Chief of Hospital, joined the activity by cleaning the whole hospital. The activity lasted for 3 hours, wherein, all staff initially cleaned their respective offices and assigned areas, followed by cleaning of the hospital surroundings. Staff on duties also participated in the activity by giving health teachings to patients and significant others on the observance of 5 S Kontra Dengue Strategy.

Some of the boys went to the roof and cleaned the gutters and removed the leaves that clogged it, considering that this is one of the most common breeding sites of mosquitos. While others cut down the tall grasses near the laboratory building. Girls swept the fallen leaves outside the hospital premises and others helped the boys in weeding. After cleaning, all were gathered in the pantry and ate their snacks before going home.

SMCH employees joining hands together in combating Dengue Fever disease through this activity, bearing in mind that it will greatly contribute in preventing the spread of Dengue Fever disease and other mosquito-borne diseases.





SMCH employees cleaning the hospital surroundings led by Dr. Jesus C. Salvador, Chief of Hospital.





Nursing Staff (Quenie Golda G. Buguina, Gliceree Mae C. Daligdig & Samuela Priscila Tagle) together with the Admin Staff (Derico L. Languido, Lawrence L. Velasco, Reginaldo T. Gallo & Edwin C. Buguina) sweeping the fallen leaves.










SMCH employees cutting down the tall grasses beside the laboratory building.





Boys cleaning the roof and gutters to destroy the breeding sites of mosquitos.

Nurse Mario Santos, RadTech Marvin Lagutao & Supply Officer Designate Lawrence Velasco cleaning the MRF area.





Dr. Gabriel P. Gonzales, Medical Officer IV, and other SMCH Staff cleaning their respective offices and assigned areas inside the hospital.



II.BLOOD LETTING ACTIVITY:

In preparation of establishing a fully functional Blood Station, the San Mariano Community Hospital Laboratory Department led by Ms. Arlene B. Aurelio, Medical Technologist I, joined the Blood Letting Activity conducted by the Rural Health Unit, San Mariano together with the Cagayan Valley Medical Center Blood Bank staff last August 30,2022 in Brgy. Del Pilar, San Mariano, Isabela.

All in all, there were 50 bags of blood extracted from screened donors.



III.BRIGADA ESKWELA:

When the Covid 19 pandemic strikes our country, online classes were pbeing implemented as part of the mandatory health protocols to prevent the spread of the disease.

But finally, after almost 2 years, cases of Covid 19 disease lowered down, thus face to face classes was approved.

As a common practice, nationwide cleaning in preparation for the incoming classes was being done dubbed as "BRIGADA ESKWELA" with its 2022 theme "**Tugon sa Hamon ng Ligtas na Balik-Aral**". And as per order by our beloved Governor, Rodolfo T. Albano III, the SMCH staff went to Minanga Elementary School to participate in the said activity last August 6,2022





SMCH staff together with Ma'am Caridad Pamittan, Master Teacher of Minanga Elementary School, cleaning the school premises .













SMCH staff signing the Pledge of Commitment in support to the 2022 BRIGADA ESKWELA. Likewise, in committing to extend their efforts, time and resources in helping schools in providing quality Education.



