## **PROVINCIAL VETERINARY OFFICE**

# 2024 ACCOMPLISHMENT REPORT

"The achievements of an organization are the results of the combined effort of each individual."— Peter F. Drucker

PVOIsabela\_Region02@yahoo.com https://www.facebook.com/probinsya. Isabela.9





The Provincial Veterinary Office is the

primary Department of the Provincial Government of Isabela responsible

for the promotion of Livestock and Poultry Development in the province.

It shall initiate and recommend policy framework and

extend support to make the industry productive and profitable.



### **A Province**

that is self sufficient

with quality Livestock and Poultry Products

produced by raisers-entrepreneurs embarked

in a profitable business in an equitable industry.



In collaboration with

NGAs, LGUs, SCUs, and NGOs,

the Provincial Veterinary Office shall undertake activities

to ensure productive and profitable Livestock and Poultry Industry and

develop market-oriented raisers producing quality products.



**1.To be self-sufficient** 

with quality Livestock and Poultry products.

2. To increase farmers' income

through Livestock and Poultry Production.

PROGRAM/PROJECT	OUTPUT INDICATOR	ANNUAL TARGET	ACCOMP.	% ACCOMP.	REMARKS
I. ANIMAL HEALTH SERVICES A. Prevention and control of livestock and poultry diseases of economic importance. 1. Vaccination		40.000	10.010	400.40	All vaccination/deworming activities were conducted in cooperation with City/Municipal Local Government Units and the Department of Agriculture.
a. Hemosept	No. of cattle vaccinated (hds.) No. of carabaos vaccinated (hds.) No. of goats & sheep vaccinated (hds.) No. of farmer-raisers benefitted	10,000 10,000 2,000 19,250	10,912 10,456 2,356 20,758	109.12 104.56 117.8 107.83	
b. Hog Cholera	No. of hogs vaccinated (hds.) No. of farmer-raisers benefitted	25,000 5,000	28,911 5,885	115.64 117.70	
c. NCD 2. Parasite Control	No. of poultry vaccinated (hds.) No. of farmer-raisers benefitted	400,000 25,000	449,922 29,994	112.48 119.98	
a. Deworming	No. of cattle dewormed (hds.) No. of carabaos dewormed (hds.) No. of goats & sheep dewormed (hds.) No. of farmer-raisers benefitted	12,000 12,000 3,000 20,625	13,747 13,208 3,415 26,573	114.56 110.07 113.83 128.84	
3. Provision of other veterinary services	NO. OF latmet-raisers benefitted	20,025	20,575	120.04	
a. Disease diagnosis and treatment of animals in the PVET Clinic	No. of animals diagnosed/treated No. of animals dewormed No. of animals given vitamin supplements No. of animals neutered	2,500 5,000 10,000 170	3,012 6,696 10,044 203	120.48 133.9 100.44 119.4	Dago 1

PROGRAM/PROJECT	OUTPUT INDICATOR	ANNUAL TARGET	ACCOMP.	% ACCOMP.	REMARKS
<ul><li>b. Conduct of Fecalysis</li><li>c. Examination of Blood Samples</li></ul>	No. of fecal samples examined No. of blood samples examined	400 200	520 268	130.00 134.00	
	No. of farmer-raisers benefitted	15,000	18,148	120.99	
d. Maintenance of Animal Clinic	No. of Animal Clinic maintained	1	1	100.0	
e. Establishment of the Isabela Animal Disease Diagnostic Laboratory	No. of Laboratory established	1	1	100.0	
<ul> <li><i>B. Implementation of Bird Flu</i></li> <li>(A.I.) Preparedness Program</li> <li>1. Surveillance</li> </ul>					
a. Sero-Survey	No. of blood samples collected No. of cloacal swab collected No. of Naso Pharyngeal Swab	1,500 1,500 1,500	1,500 1,500 1,500	100.00 100.00 100.00	
b. Farm visitation	No. of municipalities covered No. of barangays visited No. of farm visits conducted	5 25 12	5 25 12	100.0 100.0 100.0	
C. Rabies Control Program		12	12	100.0	
1. Mass vaccination of Dogs	No. of dogs vaccinated No. of pet owners benefitted	65,000 57,000	70,302 65,625	108.16 115.13	
2. Neutering of Dogs	No. of dogs/cats neutered No. of participating barangays No. of participating municipalites	300 15 10 300	283 15 10 283	94.33 100.0 100.0 04.33	

		PROGRAM/PROJECT	OUTPUT INDICATOR	ANNUAL TARGET	ACCOMP.	% ACCOMP.	REMARKS
	3.	Information Dissemination					
		- Conduct of Rabies Awareness Seminar	No. of seminars conducted No. of participants	20 800	22 873	110.00 109.13	
D.	An	- Distribution of Info. Materials on Rabies	No. of Flyers distributed No. of Pet Owners served	58,000 58,000	66,781 66,781	115.14 115.14	
	1,	Inspection of animals to be shipped out					
		<ul> <li>a. Cattle</li> <li>b. Carabao</li> <li>c. Swine</li> <li>d. Poultry</li> <li>d,1, Chicken</li> <li>d,2, Eggs</li> </ul>	No. of heads inspected No. of heads inspected No. of heads inspected No. of heads inspected No, of pieces inspected	6,000 5,000 42,000 100,000	8,353 6,329 76,117 75,529	139.22 126.58 181.23 75.53	
	;2.	Issuance of Animal Health Certificates	No. of Animal Health Certifcates issued	1,000	1,030	103.00	
	.3.	Maintenance of Provincial Animal Health Quarantine Checkpoints	No. of checkpoints maintained	3	3	100.0	Provincial Animal Health Quarantine Checkpoints are being maintained at Cordon, San Pablo, and Quezon, Isabela.
Е.	Ме	at Inspection Services					
	1.	Conduct of Consultative Meeting with the National Meat Inspection Services and City/ Municipal Meat Inspectors	No. of Consulative Meetings conducted	4	3	75.0	
	2.	Consolidation of Monthly Slaughter Reports	No. of Slaughter Reports submitted	12	12	100.0	

		PROGRAM/PROJECT	OUTPUT INDICATOR	ANNUAL TARGET	ACCOMP.	% ACCOMP.	REMARKS
II. AN	<b>11</b>	MAL PRODUCTION PROGRAM					
А.	. s	Swine Development Program					
1.	٨	Maintenance of Swine Breeding Project at					
	C	Cabagan Breeding Station					
	а	a. Stock maintained:					
		- Sow	No. of sow maintained	5	3	60.0	
		- Boar	No. of boar maintained	2	2	100.0	
		- Offspring produced	No. of offspring produced	120	108	90.0	
		- Replacement Gilts produced	No. of replacement gilts produced	3	5	166.67	
		- Weanlings produced	No. of weanlings produced	108	102	94.44	
	b	o. Swine Dispersal Program	No. of heads dispersed	70	59	84.29	
			No. of recipients	70	59	84.29	
			No. of municipalites served	4	6	150.0	
	b	o. Seminar on Swine Production and	No. of seminar conducted	4	6	150.0	
		Management	No. of participants	70	59	84.29	
2.		Maintenance of Provincial Swine Artificial					
		Insemination (A.I.) Laboratory (CBS)	No. of A.I. Lab maintained	1	1	100.0	
		- A.I. Services	No. of semen produced/processed	2,000	1,600	80.0	
			No. of A.I. services conducted	1,000	792	79.20	
			No. of clienteles served	600	526	87.67	

	PROGRAM/PROJECT	OUTPUT INDICATOR	ANNUAL TARGET	ACCOMP.	% ACCOMP.	REMARKS
	- Monitoring of A.I. Sow/gilts	No. of A.I.'d sow/gilts monitored	1,000	792	79.20	
		No. of pregnant sow/gilt monitored	900	758	84.2	
		No. of litters/offspring produced	9,000	7,458	82.9	
						This is a joint project of the Department
3.	Construction of the Swine Artificial	No. of SWAIB Project constructed	1	1	100.0	of Agriculture-National Livestock Program
	sa Barangay Project (SWAIB)					thru the Agricultural Training Institute-
	- · · · ·					International Training on Pig Husbandry
						(ATI-ITCPH) and theProvincial Government
4.	Training on Swine Artificial Insemination	No. of training conducted	4	4	100.0	of Isabela.
5.	Maintenance of Swine Breeding Project at					
	Echague Satellite Breeding Station					
	Stock maintained:					
	- Sow	No. of sow maintained	5	5	100.0	Newly purchased breeders
	- Boar	No. of boar maintained	1	1	100.0	(Purebreed Large Black)
	- Offspring produced	No. of offspring produced	35	28	80.0	
	- Weanlings produced	No. of weanlings produced	35	14	40.00	Most of the piglets will be weaned in
						January 2025.
6.	African Swine Fever (ASF) Control Program					
	Assistance in the Implementation of the Recovery,					
	Rehabilitation and Repopulation Program of the					
	Department of Agriculture for ASF affected farmers					
	a. Evaluation and geotagging of piggery pens	No. of piggery pens evaluated and geotagged	740	740	100.0	Pago 5

PROGRAM/PROJECT	OUTPUT INDICATOR	ANNUAL TARGET	ACCOMP.	% ACCOMP.	REMARKS
b. Distribution of sentinel pigs	No. of sentinel pigs distributed No. of raisers served No. of municipality served No. of barangay served	2,220 740 17 200	2,220 740 19 207	100.0 100.0 111.8 103.5	
c. ASF Surveillance - Blood sample collection - Negative ASF monthly monitoring report	No. of blood samples collected No. of negative ASF monthly monitoring report submitted	222 12	243 12	109.5 100.0	
d, Upgrading of ASF Quarantine Zones - :Local declaration of ASF Status from Red Zone to Pink Zone	No. of municipalities declared as ASF Free	17	18	105.9	
e, Procurement and distribution of Disinfectants	No. of disinfectants procured No. of disinfectants received No. of disinfectants distributed	227 227	227 450 334	100.0	From the Department of Agriculture RFU 02
		221	554	177.1	

Page 6

PROGRAM/PROJECT	OUTPUT INDICATOR	ANNUAL TARGET	ACCOMP.	% ACCOMP.	REMARKS
<ul> <li><i>B. Dairy Development Program</i></li> <li>1. Production of dairy animals through:</li> <li>a. Artificial Insemination</li> </ul>					This Program is in collaboration with the Philippine Carabao Center (PCC), National Dairy Authority (NDA) and the Department of Agriculture (DA).
- Cattle - Carabao	No. of heads synchronized/Al'd No. of raisers served No. of offsprings produced No. of heads synchronized/Al'd No. of raisers served No. of offsprings produced	250 200 25 500 400 45	259 179 20 509 422 53	103.6 89.5 80.0 101.8 105.5 117.8	
<ul> <li>C. Beef Development Program</li> <li>1. Artificial Insemination <ul> <li>Cattle</li> </ul> </li> <li>2. Seminar on Forage and Pasture <ul> <li>Development/Good Husbandry Practices</li> </ul> </li> </ul>	No. of heads synchronized/Al'd No. of raisers served No. of offsprings produced No. of seminar conducted No. of participants	250 200 35 10 200	263 187 41 15 216	105.2 93.5 117.1 150.0 108.0	This Program is in collaboration with the Department of Agriculture (DA).

Page 7

PROGRAM/PROJECT	OUTPUT INDICATOR	ANNUAL TARGET	ACCOMP.	% ACCOMP.	REMARKS
D. Goat/Sheep Development Program					
<ol> <li>Maintenance of Provincial Goat/Sheep Multiplier Farm at Cabagan Breeding Station</li> </ol>					
- Doe - Growers - Starters	No. of bucks maintained No. of does maintained No. of growers maintained No. of starters maintained No. of kids produced	1 10 4 3 10	2 9 4 3 8	200.0 90.0 100.0 100.0 80.0	
- Ewe - Growers - Starters	No. of ram maintained No. of ewe maintained No. of growers maintained No. of starters maintained No. of lambs produced	1 7 3 2 5	1 7 4 4 4	100.0 100.0 133.3 200.0 80.0	
<ul> <li>from Isabela Experiment Station</li> <li>Ram</li> <li>Ewe</li> </ul>	No. of ram maintained No. of ewe maintained No. of lambs produced		1 5 3		

Page 8

PROGRAM/PROJECT	OUTPUT INDICATOR	ANNUAL TARGET	ACCOMP.	% ACCOMP.	REMARKS
c. Buck/Ram Dispersal Program					
- Buck	No. of bucks dispersed No. of recipients No. of farmes benefitted	4 4 20	4 4 20	100.0 100.0 100.0	
- Ram	No. of ram maintained No. of recipients No. of farmes benefitted	3 3 15	3 3 15	100.0 100.0 100.0	
2. Maintenance of Goat Multiplier Project at Echague Satellite Breeding Station					
- Buck - Doe - Offspring produced (Kids)	No. of bucks maintained No. of does maintained No. of kids produced	1 10 10	2 9 8	200.0 90.0 80.0	
<ol> <li>Upgrading of Techical Skills of Sheep and Goat Raisers         <ul> <li>Training on Improved Sheep and Goat Production and Management</li> </ul> </li> </ol>	No. of trainings conducted No. of participants	7 35	7 35	100.0 100.0	
<ul> <li>Forage and Pasture Development</li> <li>Maintainance of established forage and pasture area</li> </ul>	Forage and pasture area maintained (has.)	8	8	100.0	

	PROGRAM/PROJECT	OUTPUT INDICATOR	ANNUAL TARGET	ACCOMP.	% ACCOMP.	REMARKS
E.	<ul> <li>Poultry Development Program</li> <li>1. Maintenance &amp; Production of stocks at Cabagan Breeding Station</li> </ul>	No. of Poultry House maintained	1	1	100.0	
	- Breeders	No. of layers maintained No. of roosters maintained	100 20	89 15	89.0 75.0	
	- Eggs - Starters	No. of eggs produced No. of heads produced	25,000 13,000	21,203 9,633	84.8 74.1	
	2. Starter and Egg Dispersal Program					
	a. Dispersal of Starters	No. of starters dispersed No. of recipients	12,000 1,200	9,433 941	78.6 78.4	
	b. Dispersal of Eggs	No. of eggs dispersed No. of recipients	10,000 1,000	10,391 1,030	103.9 103.0	
	3. Maintenance & Production of stocks at Echague Satellite Breeding Station	No. of Poultry House maintained	1	1	100.0	
	- Breeders	No. of layers maintained No. of roosters maintained	90 20	92 21	102.2 105.0	
	- Eggs - Starters	No. of eggs produced No. of heads produced	22,500 11,000	18,024 8,144	80.1 74.0	
	<ul><li>4. Starter and Egg Dispersal Program</li><li>a. Dispersal of Starters</li></ul>	No. of starters dispersed No. of recipients	10,000 1,000	7,345 734	73.5 73.4	
	b. Dispersal of Eggs	No. of eggs dispersed No. of recipients	10,000 1,000	8,377 837	83.8 83.7	

	PROGRAM/PROJECT	OUTPUT INDICATOR	ANNUAL TARGET	ACCOMP.	% ACCOMP.	REMARKS
III.CA	BAGAN BREEDING STATION					
А.	Maintenance of other stocks at the Station					Stocks maintained such as swine, goat, sheep and poultry are indicated in the
	1. Cattle	No. of Cow maintained	2	2	100.0	Swine, Goat/Sheep amd Poultry
		No. of Grower maintained	1	1	100.0	Development Programs.
В.	Forages and Pasture Development					
	1. Maintenance of Pasture Area planted with Napier, Corn and Guinea Grass	Area Developed/Maintained (Has.)	8	8	100.0	
С.	Maintenance of Fodder Trees	No. of madre de cacao maintained	50	50	100.0	
	Planting and maintenance of various	No. of mahogany maintained	150	150	100.0	
	fodder trees for goat and sheep	No. of madre de agua maintained	100	100	100.0	
		No. of indigofera maintained	50	50	100.0	
		No. of mulberry maintained	50	50	100.0	
		No. of ipil-ipil maintained	100	100	100.0	
<b>D</b> .	Station Development					
	1. Installation of Solar-Powered Street Lights	No. of Solar-Powered Lights installed	1	1	100.0	
	2. Completion of Perimeter Fence	Perimeter Fence completed (meters)	132	132	100.0	
	3. Repair of goat house	No. of goat house repaired	1	1	100.0	
	4. Repair of brooder house	No. of brooder house repaired	1	1	100.0	
	5. Procurement of Desktop Computer with Printer	No. of computer and printer procured	1	1	100.0	

PROGRAM/PROJECT	OUTPUT INDICATOR	ANNUAL TARGET	ACCOMP.	% ACCOMP.	REMARKS
IV. INFORMATION DISSEMINATION, DOCUMENTATION AND REPORTING A. Technology and Information Dissemination through: 1. Reading Materials					
a. Flyers (Rabies and ASF)	No. of Flyers distributed	58,000	66,781	115.14	
b. Tarpaulins (ASF)	No. of Tarpaulins distributed	100	108	108.0	
<ol> <li>Information Education Campaign (IEC) a. Rabies</li> </ol>	No. of IEC conducted No. of participants	20 800	22 873	110.00 109.13	Conducted during the Rabies Awareness Month in March and World Rabies Day in September
b. African Swine Fever (ASF) Updates	No. of IEC conducted No. of participants	2 120	2 132	100.0 110.0	
C. Proper Vaccine Handling, Storage & Administration	No. of IEC conducted No. of participants		1 60		
d. Local Meat Inspection System Updates	No. of IEC conducted No. of participants		1 45		
C. Reducing the Effects of La Nina on Poultry & Livestock	No. of IEC conducted No. of participants		1 60		
B. Documentation of PVO projects and Activities	No. of project/activities dpcumented	48	56	116.7	
C. Consolidation, preparation and submission of Accomplishment Reports					
<ol> <li>Monthly Accomplishment Reports</li> <li>Quarterly Accomplishment Reports</li> <li>Semi-Annual Accomplishment Reports</li> <li>Annual Accomplishment Report</li> <li>Livestock Damage Report</li> </ol>	No. of reports submitted No. of reports submitted No. of reports submitted No. of reports submitted No. of reports submitted	12 4 2 1	12 4 2 1 6	100.0 100.0 100.0 100.0	El Niño, Typhoons "Enteng", "Kristine", "Nika", "Ofel' and "Pepito"

PRO	DGRAM/PROJECT	OUTPUT INDICATOR	ANNUAL TARGET	ACCOMP.	% ACCOMP.	REMARKS
	of Livestock and PoultryPopulation f Livestock and Poultry Raisers					
1. Livesto	ock and Poultry Population Survey	No. of Livestock and Poultry Population Survey consolidated	1	1	100.0	Survey of Commercial Raisers of : 1. Carabao 6. Sheep
2. Livesto	ock and Poultry Raisers Survey	No. of Livestock and Poultry Raisers Survey consolidated	10	10		<ol> <li>Cattle 7. Broiler</li> <li>Swine 8. Layer</li> <li>Native Pig 9. Native Chicken</li> <li>Goat 10. Dairy Animals</li> </ol>
V. PROGRAM COORDINATION, MONITORING AND EVALUATION						
A. Conduct of consultative meeting with Local Government Units (LGU)		No. of consultative meetings conducted	6	6	100.0	
B. Conduct of monitoring and evaluation of program/project implementation						
1 Anima	l Health Program	No. of projects monitored	2	2	100.0	
	s Control Program	No. of projects monitored	2	2	100.0	
	Development Program	No. of projects monitored	2	2	100.0	
	Development Program	No. of projects monitored	2	2	100.0	
5. Beef D	Development Program	No. of projects monitored	2	2	100.0	
6. Goat/S	Sheep Development Program	No. of projects monitored	2	2	100.0	
7. Poultry	y Development Program	No. of projects monitored	2	2	100.0	
8 Station	n Development Program	No. of projects monitored	2	2	100.0	

PREPARED BY:


NOTED:

(SGD.) HELEN A. BULUSAN Administrative Officer V (SGD.) BELINA N. BARBOZA, DVM Provincial Veterinarian Hemosept Vaccination

to prevent the occurrence of

Hemorrhagic Septicaemia in Ruminants.















#### **RABIES CONTROL PROGRAM**

Vaccination of dogs against rabies.







To control dog population, the PVET Technical Staff and the Livestock Technician conduct neutering of dogs in the different municipalities of the province.
















#### **PVET ANIMAL CLINIC SERVICES**

Are your pets sick? The Veterinarians and Technical Staff of the PVET Office are ready to render Free Consultation, Diagnosis and Treatment.







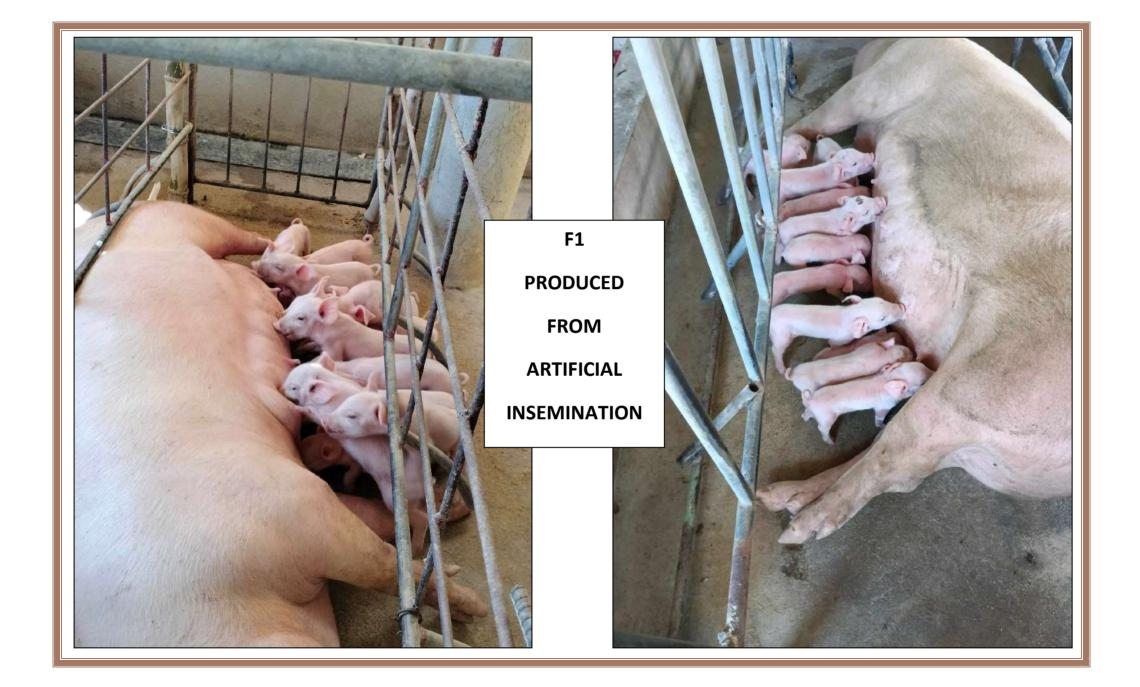




#### **ARTIFICIAL INSEMINATION (AI) OF SWINE**

The Provincial Veterinary Office renders artificial insemination services for backyard swine raisers in the different barangays of Isabela.









F1 PRODUCED FROM

**ARTIFICIAL INSEMINATION** 

# ARTIFICIAL INSEMINATION (AI) OF LARGE ANIMALS

The Provincial Veterinary Office, in coordination with the Department of Agriculture and Philippine Carabao Center, conducts AI of large animals


















# Distribution of chicks to the families

of malnourished children












PROGRAM COORDINATION AND MONITORING The Provincial Veterinary Office conducts regular Consultative Meetings with the Livestock Division of the Department of Agriculture and Agricultural Technologist for Livestock/Municipal Veterinarians and Meat Inspectors of the different Municipalities/Cities in the Province of Isabela.









#### ANIMAL HEALTH QUARANTINE CHECKPOINTS

To ensure the safety of the Swine Industry in the Province, The Honorable Governor Rodolfo T. Albano III issued an Executive Order creating a Task Force that will be responsible in monitoring the entry of live animals and meat products in Isabela for the prevention and control of "African Swine Fever" and other diseases affecting the

Livestock Industry.









# ANIMAL HEALTH MONITORING CHECKPOINT











# SWINE AI FACILITY OPENS IN ISABELA

Swine raisers in the Province of Isabela and nearby provinces have now access to high-quality and genetically superior processed semen through the Swine Artificial Insemination sa Barangay (SWAIB) facility at the Cabagan Breeding Station (CBS) of the Provincial Veterinary Office of Isabela in Cabagan, Isabela.





#### **REVOLUTIONIZING SWINE BREEDING**

### Region's First 'Swine Artificial Insemination sa Barangay' Building Inaugurated in Isabela

The project is designed to produce high-quality, genetically superior processed semen, revolutionizing swine breeding practices in the province. It will also eliminate the traditional "boar-for-hire" system in barangays, according to the Provincial Veterinary Office.

f 🖲 🕨 / Isabela Pio 🛛 🌐 / I

io 💮 / provinceofisabela.ph



# THE FIRST ARTIFICIAL INSEMINATION (AI) CENTER FOR SWINE TO OPEN IN THE REGION.





The 5.7 million facility was established by the Provincial Government of Isabela and the Department of Agriculture- Agrcultural Training Institute under the Integrated National Swine Production Initiatives for Recovery and Expansion (INSPIRE).



